

## **STUDENTS' UNION**

**OCTOBER 9, 2012** 

# 2013-14 TUITION





#### BACKGROUND

2006	<ul> <li>Tuition regulation amended</li> <li>tuition capped at 2004 rates</li> <li>increases limited to Alberta's Consumer Price Index</li> </ul>
2009-10	Development of, and consultation on, market modifier proposals with student, faculties and government.
March 2010	Board approval of market modifier proposals
April 2010	Province approves select market modifiers
September 2011	Phased Implementation of market modifiers (full implementation by approx. 2014-15)





#### **PROVINCIAL TUITION REGULATION**

(Public Post-Secondary Institutions' Tuition Fees Regulation)

- Applies to tuition fees for instruction, and mandatory fees for materials and services that facilitate instruction.
- Allowable increase based on an average year over year increase in the Alberta Consumer Price Index (July 1 to June 30).

#### **Tuition Increases**

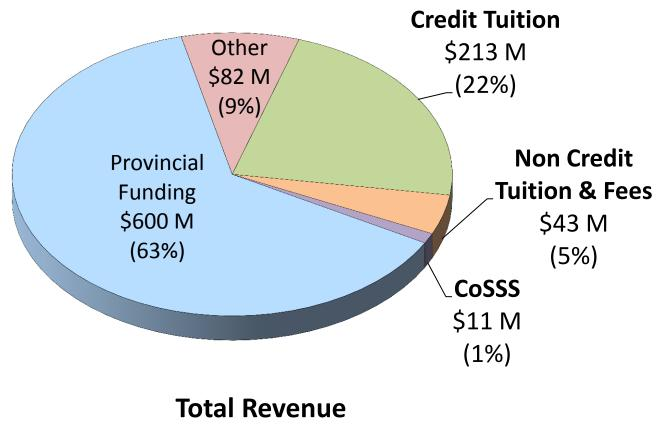
2007-08	2008-09	2009-10	2010-11	2011-12	2012-13	2013-14
3.3%	4.6%	4.1%	1.5%	0.35%	1.45%	2.15%





#### **OPERATING REVENUE, 2011-12 ACTUALS**

(as per financial statements)



\$949.7 million






# **OPERATING BUDGET, 2012-13** (as per CIP)

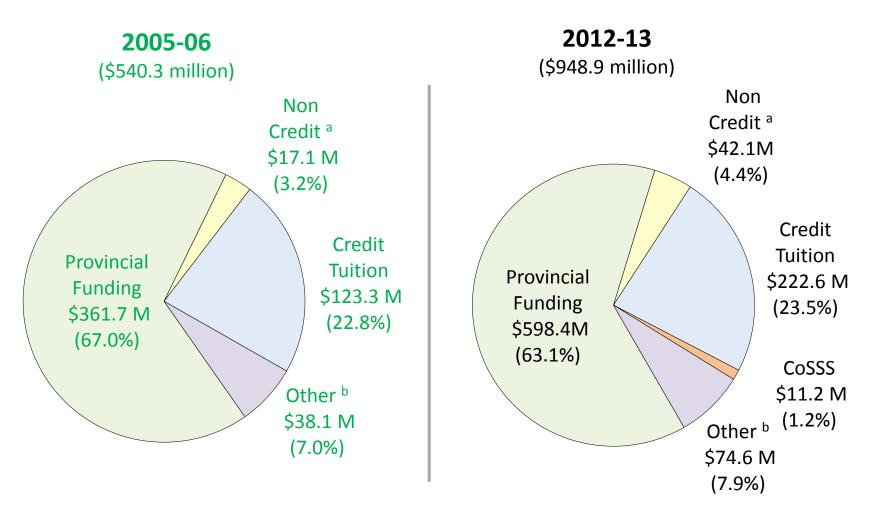
#### Revenue \$948.9 million

#### Expense \$954.1 million





#### **OPERATING BUDGET REVENUE**



(a) student service fees, registration, cost recovery courses.

(b) includes investment income and sales of services/products





#### **TUITION MOTIONS**

That the Board of Governors, . . . approve a proposal from the University Administration for

- 1. A general tuition fee increase of 2.15% effective September 1, 2013; and,
- 2. A fee increase to program differentials, course differentials, and market modifiers of 2.15%, effective September 1, 2013 for:
  - Juris Doctor (JD) program, Faculty of Law;
  - Master of Business Administration (MBA) program, Faculty of Business;
  - Doctor of Medicine (MD), program, Faculty of Medicine & Dentistry;
  - Undergraduate Business Courses, Faculty of Business;
  - Undergraduate Engineering Courses, Faculty of Engineering;
  - Pharmacy Program, Faculty of Pharmaceutical Sciences; and,
  - Thesis Based Program, Graduate Studies.





#### **GENERAL TUITION PROPOSAL**

			CHANGE	
UNDERGRADUATE TUITION RATES a, b	2012-13	2013-14	(\$)	(%)
Domestic (Arts/Science)	\$5,269	\$5 <i>,</i> 382	\$113	
International (base)	\$5,269	\$5,382	\$113	2.15%
International (differential)	<u>\$13,049</u>	<u>\$13,328</u>	<u>\$279</u>	
Total International	\$18,318	\$18,710	\$392	

(a) Based on a full-time per term and full-time per year.

(b) Figures rounded to nearest dollar for illustrative purposes.





#### **DIFFERENTIALS & MARKET MODIFIERS**

			Change	
Market Modifiers (per course) a, b	2012-13	2013-14	(\$)	(%)
Business	\$208	\$212	\$4	
Engineering	\$176	\$179	\$4	2.15%
Pharmacy	\$400	\$409	\$9	

			Change	
Program Differentials <sup>a, b</sup>	2012-13	2013-14	(\$)	(%)
JD Program	\$4,501	\$4,597	\$96	
MBA Program (per course)	\$592	\$605	\$13	2.15%
MD Program	\$4,501	\$4,597	\$96	

- (a) Based on a full-time per term, and full-time per year.
- (b) Figures rounded to nearest dollar for illustrative purposes.





#### UNDERGRADUATE TUITION, 2012-13

University	Domestic	International
Alberta	\$5,269	\$18,318
U-15 Mean*	\$5,324	\$18,641
British Columbia	\$4,700	\$22,622
Calgary	\$5,333	\$18,158
Dalhousie	\$6,135	\$14,358
Manitoba	\$3,222	\$11,278
McMaster	\$5,624	\$19,000
Ottawa	\$5,665	\$18,446
Queen's	\$5,706	\$22,249
Saskatchewan	\$5,201	\$13,523
Toronto	\$5,695	\$28,409
Waterloo	\$5,708	\$19,214
Western	\$5,633	\$18,113

#### Notes:

Undergraduate data reflects tuition and compulsory fees reported for an Arts program over an 8 month period.

\*Tuition figures for Montreal, McGill and Laval universities are not yet reported.

Dalhousie amount is for Canadian, out-of-province students.

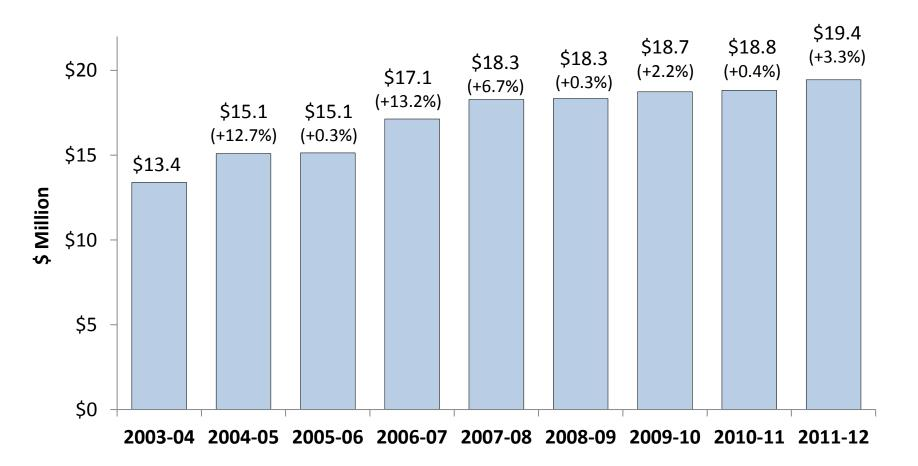


Source: U-15 Data Exchange



# U OF A, BURSARY & AWARD EXPENDITURES

(Consolidated, \$million)

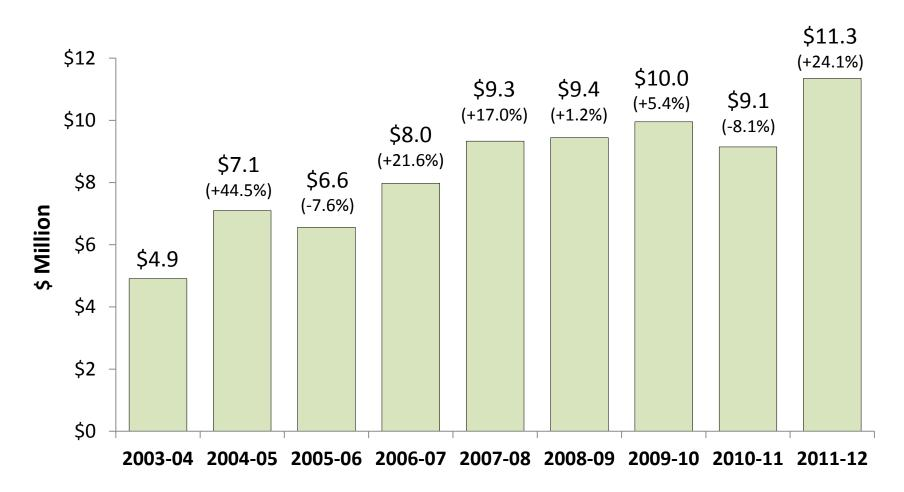






# U OF A, BURSARY & AWARD EXPENDITURES

(Operating Funds, \$million)

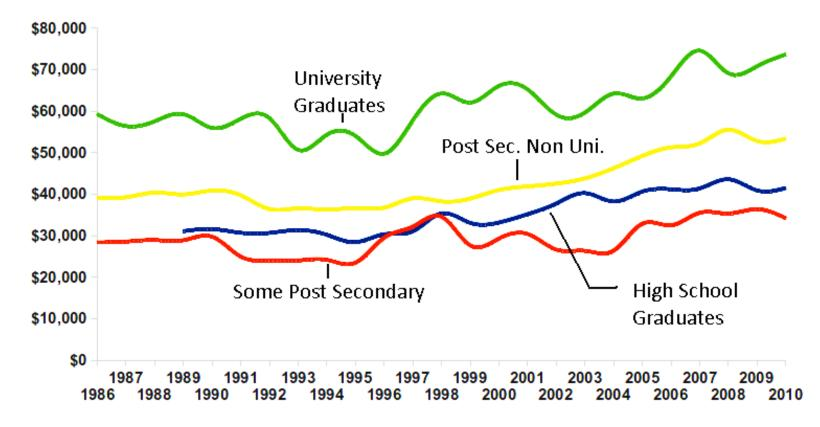






#### **INCOME BY EDUCATIONAL ATTAINMENT**

(real wages 2010, Alberta)



Source: CANSIM





#### GOVERNANCE: DATES & TIMELINES, 2012-13

- ✓ October 2 Board Finance and Property Committee (tuition briefing)
  - October 9 Students' Union Council Meeting (tuition briefing)
  - October 15 Graduate Students' Association Council Meeting (tuition briefing)
  - November 14Academic Planning Committee<br/>(recommend to BFPC)
  - **November 27** Board Finance and Property Committee (recommend to BoG)
  - December 14 Board of Governors (final approval)





#### **TUITION PRESENTATION**

TO STUDENTS' UNION

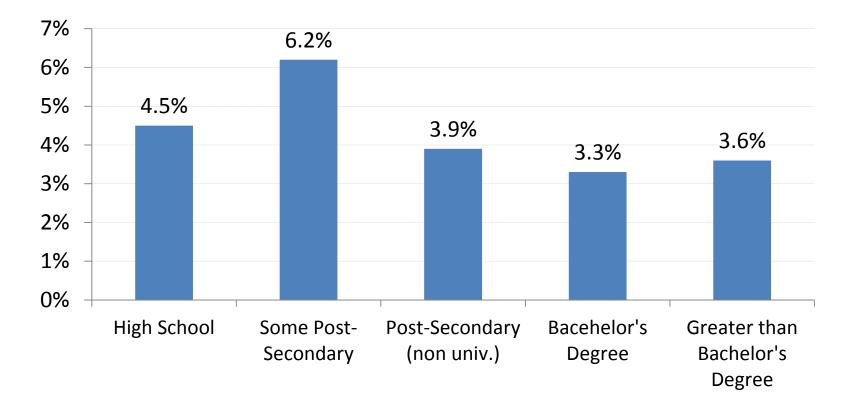
# **QUESTIONS**?





### **UNEMPLOYMENT RATES, ALBERTA 2011**

(age  $\geq$  25)



Source: Statistics Canada, Labour Force Survey





#### **UNDERGRADUATE TUITION & FEES**

	2012-13	2013-14	Variance	
	2012-13	<sup>b</sup> (prelim)		
Tuition <sup>a</sup>	\$5,269	\$5,382	<b>\$113</b>	
Institutional:				
Athletics & Recreation	127	130	3	
Health Services	53	54	1	
CoSSS	297	303	6	
Registration & Transcripts	148	151	3	
Student Services	111	113	2	
sub-total	\$736	\$750	\$14	
Students' Union:				
Health and Dental Plan <sup>c</sup>	439	439	0	
SU Dedicated & Membership <sup>c</sup>	138	138	0	
sub-total	\$578	\$578	\$0	
U-Pass <sup>c</sup>	\$233	\$233	\$0	
Total	\$6,816	\$6,943	\$127	

(a) full-time (ALES, Arts, Education, Med Lab Science, Native Studies, Physical Educ., Faculté Saint-Jean and Science)

(b) based on 2.15% increase for tuition, and assumes 1.9% for non-instructional tuition, as applicable

(c) No increase applied. Fee increases are contractual (based on factors external to the university).

